## All good things come from above.

## The first LED downlighter with high-frequency sensor from Steinel.

Only from STEINEL. The RS PRO LED DL 15 W LED is the first HF-sensor controlled LED downlighter from Steinel that can integrated in the ceiling. But there's not a lot of it you can see. Because once in place, the entire system fits flush with the suspended ceiling. In no time at all, thanks to easy-fit clamp-type retainer. Using interconnected slave versions, RS PRO DL 15 W LED provides even greater energy efficiency.









high frequency sensor 360°



Ø 2-8m



2,5-3,5m



2-2000 lux



1 min-60 min



basic brightness



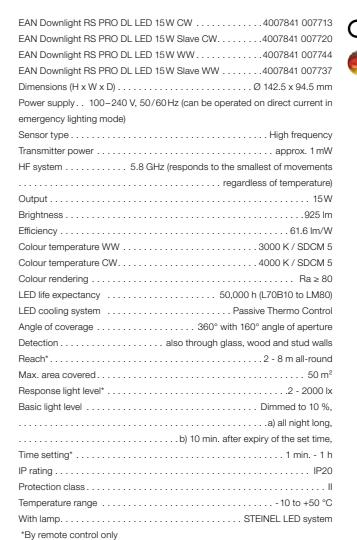
networkable cable



energy







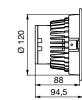
## Accessories

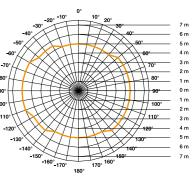
Refer to the 'Accessories' section for further information.



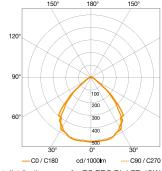
Slave version without sensor





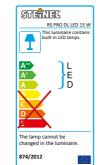


RS PRO DL LED 15 W detection zone Mounting height 2.8 m orange = radial walking direction



Light distribution curve for RS PRO DL LED 15W





Including STEINEL LED system



Intelligent LED (ATC) cooling system



Ceiling-flush installation



Interconnectable by cable, maximum of 20 units



Can only be set by optional remote control RC2

