## IS 2180-2

62

## Cuts a fine figure.

## On the wall and as a guard dog.

The IS 2180-5 infrared motion detector's small brother is the ideal choice for watching over areas of up to 200 m<sup>2</sup>. Not only impressing with top-class sensor technology as well, this one also pleases the eye with its modern design that fits perfectly into the overall picture on contemporary architecture. No exception here either: flexibility in adjusting coverage angle and reach.







1000w



ideal 2m



2-2000 lux




10sec-15min



energy



functional warrantv



Temperature range . . . . . . . . . . . . . . . . -20 - +50 °C .......Includes corner wall mount bracket for external and internal corners

..... basic setting 2: 9 detection levels, 412 switching zones 

IP rating . . . . . . IP54 





white





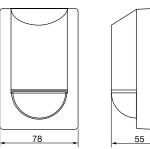
stainless steel

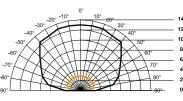




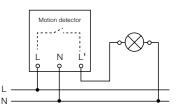








12 m lens black = tangential walking direction orange = radial walking direction



Also suitable for parallel operating mode.

Further circuit diagrams starting on page 328



Including corner wall mount bracket

